

# 3060S

30" x 60" x 20"

FOR MAINTENANCE OR REPAIR: The shell can be removed by flipping the tub over, locating and removing the 4 plastic nubs and loosening the securing screws underneath. Then the entire shell can easily be removed.

#### **GENERAL SPECIFICATIONS:**

**Material Acrylic** 

Plumbed Weight: 132lbs / 60kg Soaker Weight: 102lbs / 46kg Average Fill: 50 gal to above jet level

# ELECTRICAL SPECIFICATIONS:

Required Electrical Service 110 Volt
Air Bath or Whirlpool 1-15 amp GFCI
Whirlpool with Inline Heater 1-20 amp GFCI

Soaker

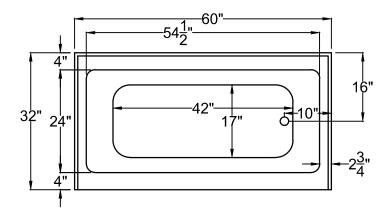
## **PACKAGES AND OPTIONS**

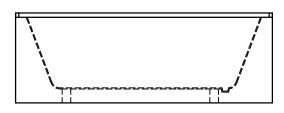
Hydrotherapy Package	Package Contents	Part #
Soaker	Soaking bath - no jets, textured bottom	3060SS
Whirlpool	Adjustable pointed-massage jets, 1-hp pump, textured bottom	3060SH
Air Bath	Air jets, Air blower, Textured bottom	3060SA
Whirlpool and Air	Adjustable pointed-massage jets, 1-hp pump, Air jets, Air blower, textured bottom	3060SD

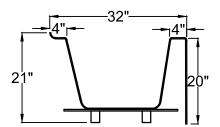
- OPTIONS
- Colors Available White
- Quick Ship reduces lead time call for availability
- Inline Heater with Pump Whirlpool or Whirlpool and Air Bath
- Lift & Turn Drain Kit -Chrome, Brushed Nickel, White
- Color Match Jets.

# IMPORTANT INFORMATION

- Before ordering or installing, please consider future access to equipment.
- Please measure tub on-site before installation
- •Jet, pump & blower locations are predetermined and cannot be changed.
- •Make certain the floor structure is level and adequate to support installation.
- •Building codes require that a panel(s) be constructed to allow ample clearance for plumbing repairs and pump service or removal
- •Please note that installer(s) must be certify or warranty will be voided.
- Specifications and configurations are subject to change without notice.
- Measurements are +1/2" and are subject to change without notice.
- Measurements herein supersede all others published prior to publication date shown below.







# 3260S

32" x 60" x 20"

FOR MAINTENANCE OR REPAIR: The shell can be removed by flipping the tub over, locating and removing the 4 plastic nubs and loosening the securing screws underneath. Then the entire shell can easily be removed.

#### **GENERAL SPECIFICATIONS:**

**Material Acrylic** 

Plumbed Weight: 135lbs / 61kg Soaker Weight: 105lbs / 48kg Average Fill: 53gal to above jet level ELECTRICAL SPECIFICATIONS:

Required Electrical Service 110 Volt
Air Bath or Whirlpool 1-15 amp GFCI
Whirlpool with Inline Heater 1-20 amp GFCI

Soaker

## **PACKAGES AND OPTIONS**

Hydrotherapy Package	Package Contents	Part #
Soaker	Soaking bath - no jets, textured bottom	3260SS
Whirlpool	Adjustable pointed-massage jets, 1-hp pump, textured bottom	3260SH
Air Bath	Air jets, Air blower, Textured bottom	3260SA

- OPTIONS
- Colors Available White
- Quick Ship reduces lead time call for availability
- Inline Heater with Pump Whirlpool
- Lift & Turn Drain Kit -Chrome, Brushed Nickel, White
- Color Match Jets.

# IMPORTANT INFORMATION

- Before ordering or installing, please consider future access to equipment.
- Please measure tub on-site before installation
- •Jet, pump & blower locations are predetermined and cannot be changed.
- •Make certain the floor structure is level and adequate to support installation.
- •Building codes require that a panel(s) be constructed to allow ample clearance for plumbing repairs and pump service or removal
- •Please note that installer(s) must be certify or warranty will be voided.
- Specifications and configurations are subject to change without notice.
- Measurements are +1/2" and are subject to change without notice.
- Measurements herein supersede all others published prior to publication date shown below.